# POLYWOOD

#### Assembly Instructions

Thank You

Thank you for choosing POLYWOOD! We hope our furniture helps create a gathering place for you and your loved ones to enjoy for many years to come!

.....

#### Reach Out Let us know how we're doing: hello@polywoodoutdoor.com

(833) 665-6300





Be the first to hear about new products, giveaways, and more by signing up for our email list: polywoodoutdoor.com/subscribe



## Watch & Learn

For assembly tips and videos visit: polywoodoutdoor.com/assembly



#### 20-year warranty

View our full warranty: polywoodoutdoor.com/warranty



## Having trouble?

If you have questions or concerns regarding assembly instructions or missing parts, please contact us at hello@polywoodoutdoor.com or (833) 665-6300



#### Cleaning tips

For a Quick Clean:

Simply wipe down with soap and water.

#### For a Deep Clean:

Wipe on <sup>1</sup>/<sub>3</sub> bleach and <sup>2</sup>/<sub>3</sub> water solution with a clean cloth and let it sit on the lumber for a few minutes (this will not affect the color). Then, loosen any dirt and debris that may catch in surface grooves with a soft bristle brush; hose down to rinse.

#### For a High-Power Clean:

Use a pressure power washer (not exceeding 1,500 psi) to spray off dirt and debris. Apply a  $\frac{1}{3}$  bleach and  $\frac{2}{3}$ water solution and scrub with a softbristle brush. Hose down to rinse.

L1D83, L1R83, L1B83

For Use With Rectangle Plank Table-PL83

#### 03/03/2022

#### Share your space

We love to see where our furniture ends up — snap a pic and tag it on Instagram or Facebook for your chance to be featured on our social channels! #polywood #rethinkoutdoor



facebook.com/polywoodoutdoor





pinterest.com/polywood



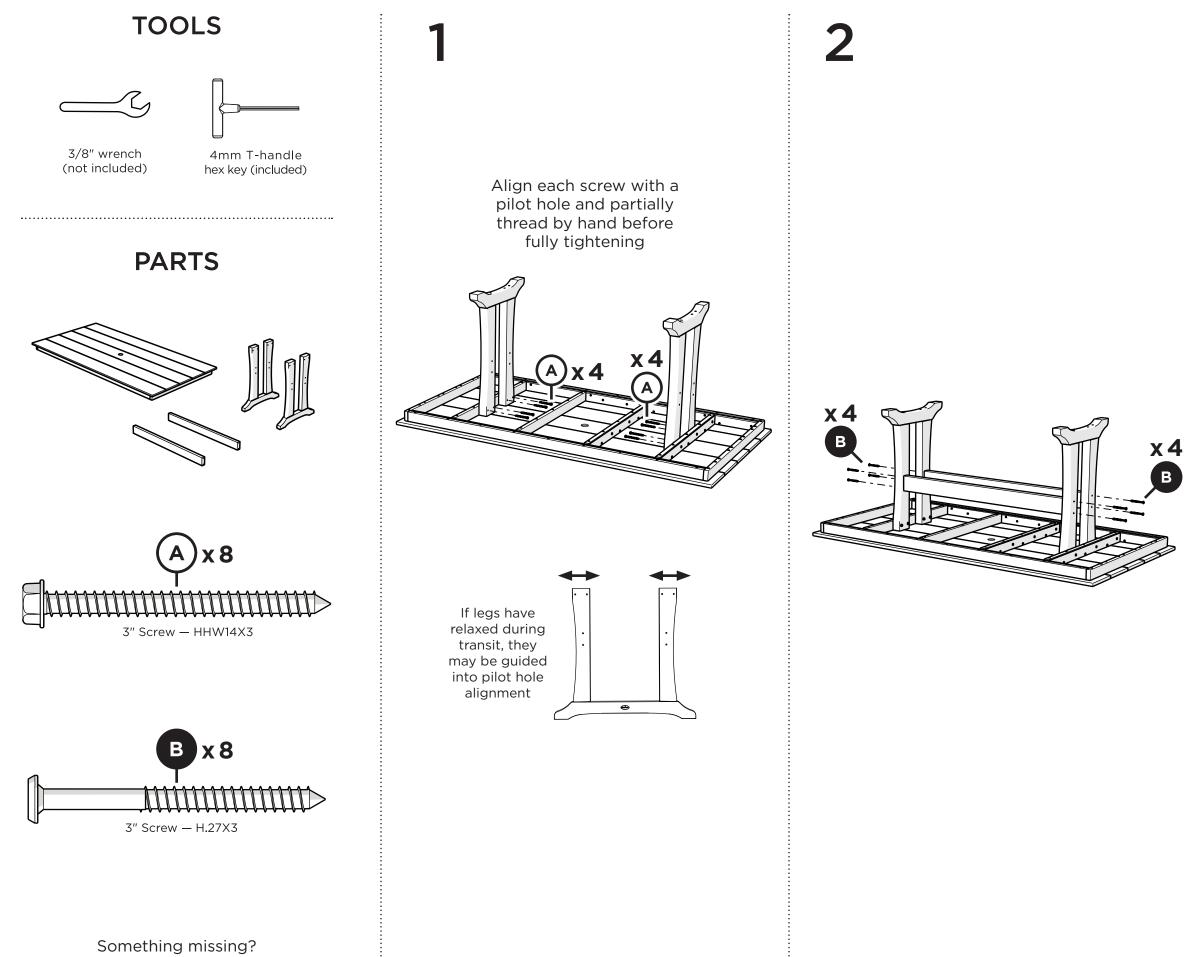
youtube.com/polywood



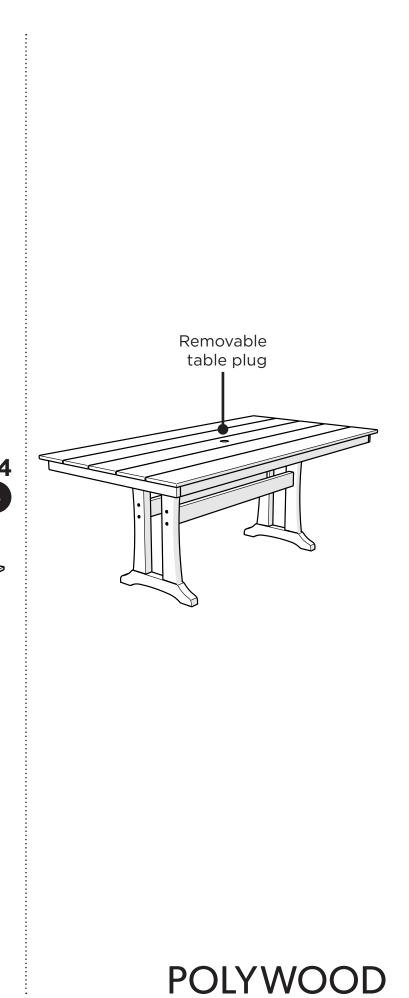
Did you know?

POLYWOOD was the original outdoor furniture made from recycled materials.

> Learn more about our story: genuinePOLYWOOD.com



Call (833) 665-6300



# POLYWOOD

#### Assembly Instructions

Thank You

Thank you for choosing POLYWOOD! We hope our furniture helps create a gathering place for you and your loved ones to enjoy for many years to come!

.....



#### Reach Out

Let us know how we're doing: hello@polywoodoutdoor.com (833) 665-6300

# Stay Connected

Be the first to hear about new products, giveaways, and more by signing up for our email list: **polywoodoutdoor.com/subscribe** 



## Watch & Learn

For assembly tips and videos visit: polywoodoutdoor.com/assembly



#### 20-year warranty

View our full warranty: polywoodoutdoor.com/warranty



## Having trouble?

If you have questions or concerns regarding assembly instructions or missing parts, please contact us at hello@polywoodoutdoor.com or (833) 665-6300



#### Cleaning tips

For a Quick Clean:

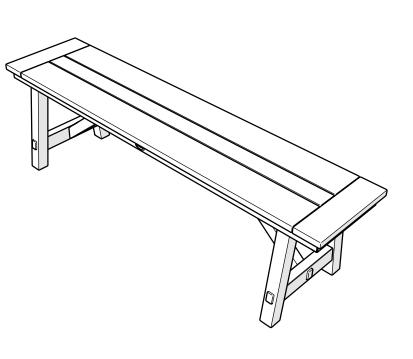
Simply wipe down with soap and water.

#### For a Deep Clean:

Wipe on <sup>1</sup>/<sub>3</sub> bleach and <sup>2</sup>/<sub>3</sub> water solution with a clean cloth and let it sit on the lumber for a few minutes (this will not affect the color). Then, loosen any dirt and debris that may catch in surface grooves with a soft bristle brush; hose down to rinse.

#### For a High-Power Clean:

Use a pressure power washer (not exceeding 1,500 psi) to spray off dirt and debris. Apply a  $\frac{1}{3}$  bleach and  $\frac{2}{3}$  water solution and scrub with a softbristle brush. Hose down to rinse.



PL36-T3L2 Rustic Farmhouse 60" Backless Bench

#### Share your space

We love to see where our furniture ends up — snap a pic and tag it on Instagram or Facebook for your chance to be featured on our social channels! #polywood #rethinkoutdoor



facebook.com/polywoodoutdoor





pinterest.com/polywood

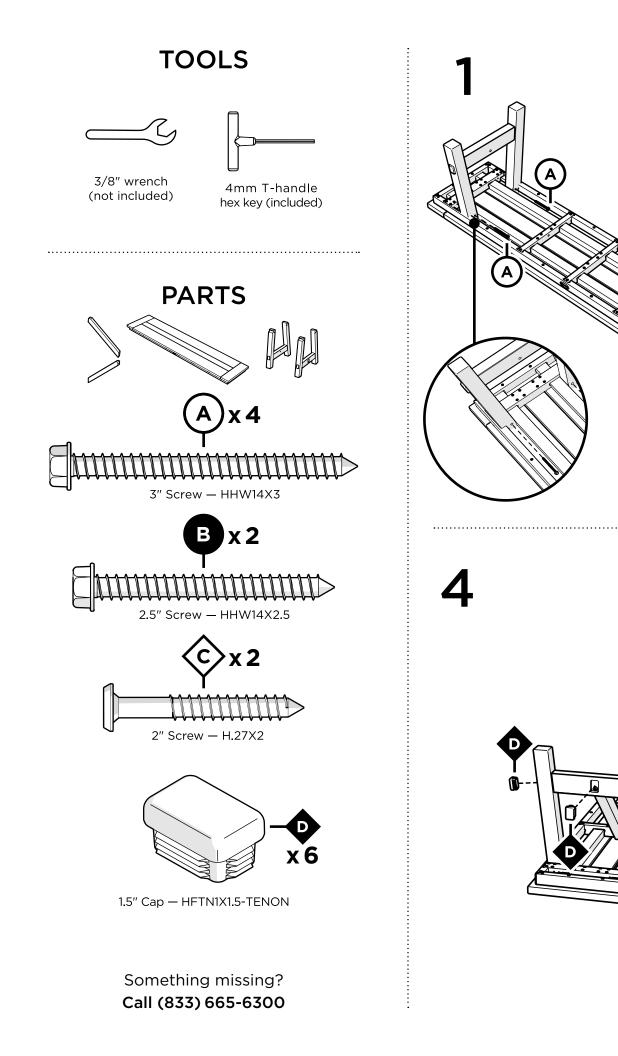


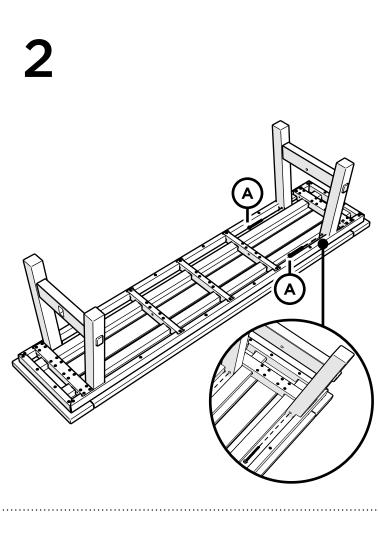


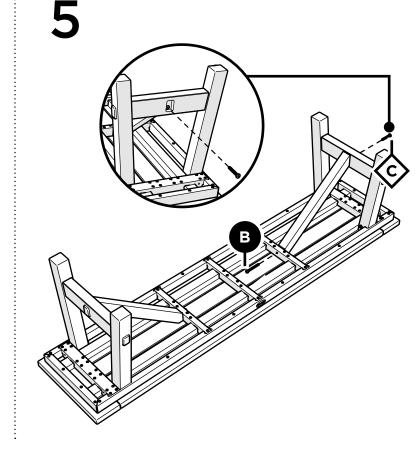
Did you know?

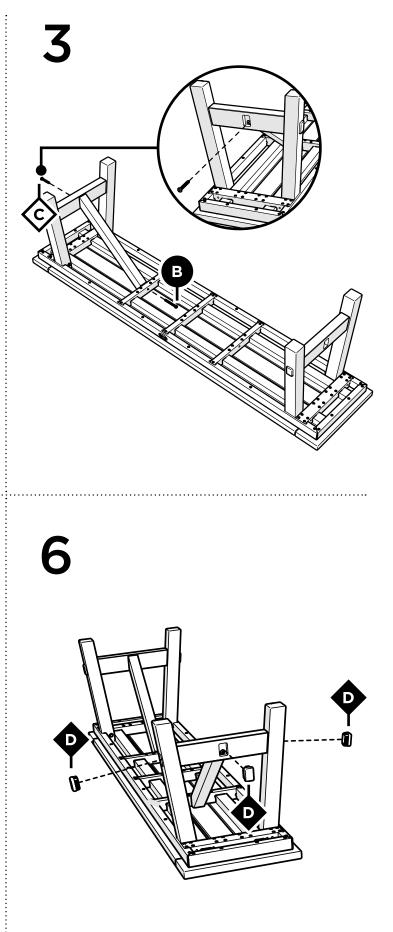
POLYWOOD was the original outdoor furniture made from recycled materials.

Learn more about our story: genuinePOLYWOOD.com









# POLYWOOD

## Assembly Instructions



#### NO ASSEMBLY REQUIRED

## CC4423 Captain Dining Chair

Thank You

Thank you for choosing POLYWOOD! We hope our furniture helps create a gathering place for you and your loved ones to enjoy for many years to come!



#### Reach Out

Let us know how we're doing: hello@polywoodoutdoor.com (833) 665-6300



Be the first to hear about new products, giveaways, and more by signing up for our email list: **polywoodoutdoor.com/subscribe** 



Watch & Learn

For assembly tips and videos visit: polywoodoutdoor.com/assembly

#### Share your space

We love to see where our furniture ends up — snap a pic and tag it on Instagram or Facebook for your chance to be featured on our social channels! #polywood #rethinkoutdoor

facebook.com/polywoodoutdoor

@POLYWOOD

pinterest.com/polywood

youtube.com/polywood



## Did you know?

POLYWOOD was the original outdoor furniture made from recycled materials.

Learn more about our story: genuinePOLYWOOD.com



#### 20-year warranty

View our full warranty: polywoodoutdoor.com/warranty



## Having trouble?

If you have questions or concerns regarding assembly instructions or missing parts, please contact us at hello@polywoodoutdoor.com or (833) 665-6300



#### Cleaning tips

For a Quick Clean: Simply wipe down with soap and water.

#### For a Deep Clean:

Wipe on <sup>1</sup>/<sub>3</sub> bleach and <sup>2</sup>/<sub>3</sub> water solution with a clean cloth and let it sit on the lumber for a few minutes (this will not affect the color). Then, loosen any dirt and debris that may catch in surface grooves with a soft bristle brush; hose down to rinse.

#### For a High-Power Clean:

Use a pressure power washer (not exceeding 1,500 psi) to spray off dirt and debris. Apply a <sup>1</sup>/<sub>3</sub> bleach and <sup>2</sup>/<sub>3</sub> water solution and scrub with a softbristle brush. Hose down to rinse.